

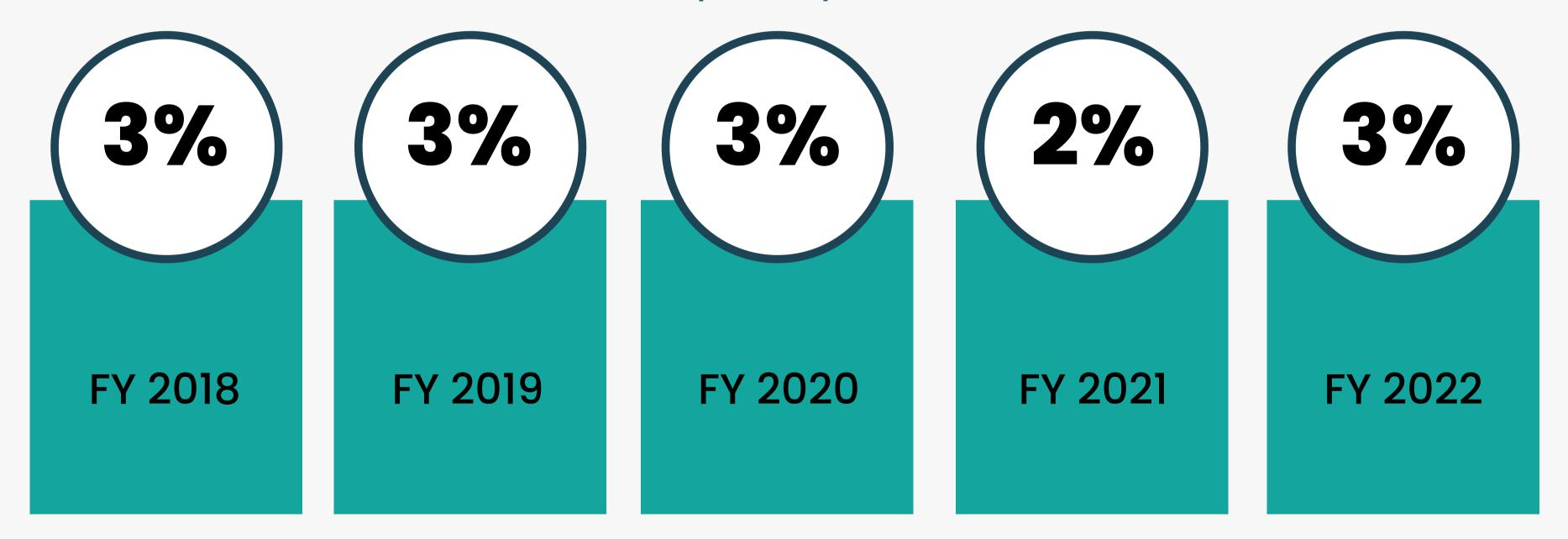


# ELECTED OFFICIAL PRESENTATION

2022 Presentation for FY2023 Budget

# **ELECTED OFFICIAL SALARY HISTORY**

Collin County increased most Elected Official salaries by an average of 3% over the past 5 years.



• County Court at Law Judges and the Probate Judge salary increases are based on statutory changes, which caused a different percentage of increase in FY 2020 and FY 2021.

### ELECTED OFFICIAL SALARY HISTORY COLLIN COUNTY BY PERCENTAGE

Position	FY 2018	FY 2019	FY 2020	FY 2021	FY2022	5 Year Total	5 Year Average
County Judge	3%	3%	3%	2%	3%	14%	3%
Commissioners	3%	3%	3%	2%	3%	14%	3%
Constables	3%	3%	3%	2%	3%	14%	3%
County Clerk	3%	3%	3%	2%	3%	14%	3%
County Court at Law Judges	3%	3%	6% <sup>(2)</sup>	1%	0%	13%	3%
District Attorney (1)	3%	3%	3%	2%	3%	14%	3%
District Clerk	3%	3%	3%	2%	3%	14%	3%
District Judges <sup>(1)</sup>	0%	0%	0%	0%	0%	0%	0%
Justices of the Peace	3%	3%	3%	2%	3%	14%	3%
Probate Judge	3%	3%	5% <sup>(2)</sup>	0%	0%	11%	2%
Sheriff	3%	3%	3%	2%	3%	14%	3%
Tax Assessor	3%	3%	3%	2%	4%	15%	3%

(1) Base county supplement only - does not include state salary or additional mandated or voluntary supplements
(2) Increase due to a statutory change

# **ELECTED OFFICIAL SALARY HISTORY**

#### **COLLIN COUNTY BASE SALARY AND SUPPLEMENTS**

Position	FY 2018	FY 2019	FY 2020	FY 2021	
County Judge	\$150,042	\$154,544	\$159,180	\$162,364	
Commissioners	\$122,556	\$126,233	\$130,020	\$132,620	
Constables	\$102,038	\$105,099	\$108,252	\$110,417	
County Clerk	\$126,167	\$129,952	\$133,851	\$136,528	
County Court at Law Judges I and V	\$169,624	\$174,713	\$193,400	\$193,400	
County Court at Law Judges III, IV and VI	\$169,624	\$174,713	\$185,000	\$185,000	
County Court at Law Judge II	\$169,624	\$174,713	\$174,713	\$185,000	
County Court at Law Judge VII	\$169,624	\$174,713	\$174,713	\$174,713	
District Attorney (1)	\$50,588	\$52,106	\$53,669	\$54,742	
Salary Supplement (2)	\$3,640	\$3,640	\$0	\$0	
District Clerk	\$126,167	\$129,952	\$133,851	\$136,528	
District Judges (1)	\$18,000	\$18,000	\$18,000	\$18,000	
Justice of the Peace Pct. 3-2 <sup>(4)</sup>	\$110,613	\$113,932	\$117,350	\$119,697	
Arraignment Pay	\$10,000	\$30,000	\$10,000	\$0	
Justice of the Peace Pct. 1	\$110,613	\$113,932	\$117,350	\$119,697	
Arraignment Pay	\$10,000	\$30,000	\$0	\$0	
Justices of the Peace Pct. 2, 3-1 <sup>(4)</sup> , 4	\$110,613	\$113,932	\$117,350	\$119,697	
Probate Judge	\$170,728	\$175,849	\$185,000	\$185,000	
Salary Supplement (3)	\$5,373	\$5,373	\$9,433	\$9,433	
Sheriff	\$167,817	\$172,851	\$178,037	\$181,598	
Tax Assessor	\$124,754	\$128,497	\$132,352	\$134,999	



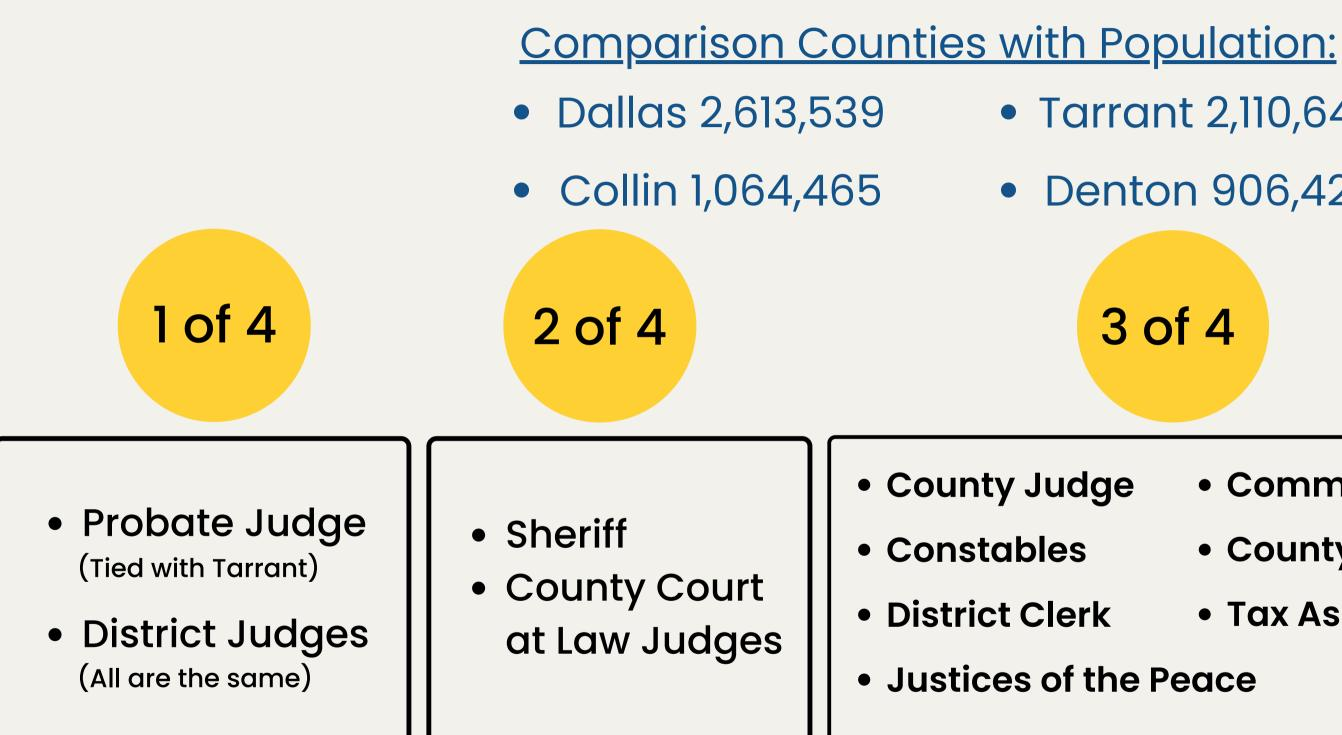
\$167,234 \$136,599
\$136,599
\$113,730
\$140,624
\$193,400
\$185,000
\$185,000
\$174,713
\$56,385
\$0
\$140,624
\$18,000
\$123,288
\$0
\$123,288
\$0
\$123,288
\$185,000
\$9,433
\$187,046
\$140,624

(1) Base county supplement only - does not include state salary.

(2) DA supplement ended in FY 2019. No longer required by statute.

(3) Salary supplement includes longevity and benefit replacement pay, which is required by statute. Longevity is considered part of a probate judge's base salary by statute, but is paid as a one time supplement. (4) JP Pct. 3-1 and JP Pct. 3-2 consolidated to form JP Pct. 3 in CY2021.

# ELECTED OFFICIAL SALARY - SURROUNDING COUNTIES



Ranking on base pay or base supplement provided by County only.

Average salary used in ranking where applicable.

The salary for Probate Judges and County Court at Law Judges is set by statutory requirements of HB2384 legislation.

- Tarrant 2,110,640
- Denton 906,422
  - 3 of 4

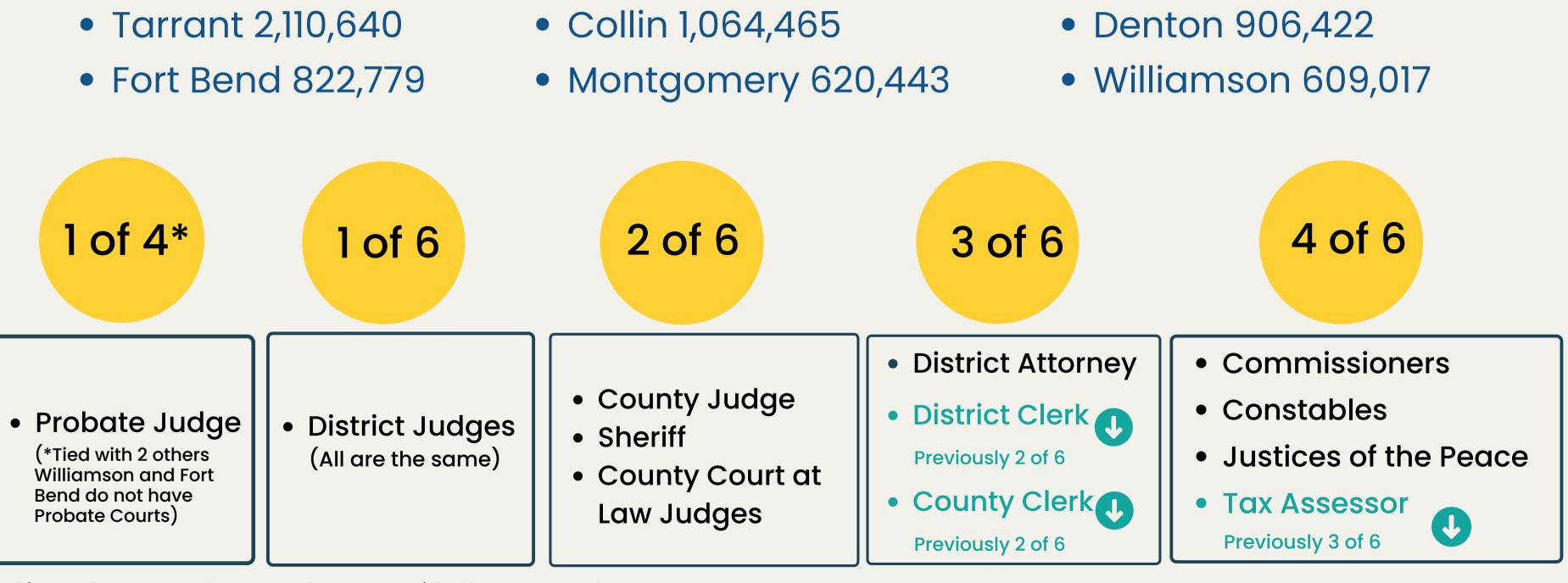
4 of 4

- Commissioners
- County Clerk
- Tax Assessor

• District Attorney

# ELECTED OFFICIAL SALARY - LIKE COUNTIES

#### **Comparison Counties with Population:**



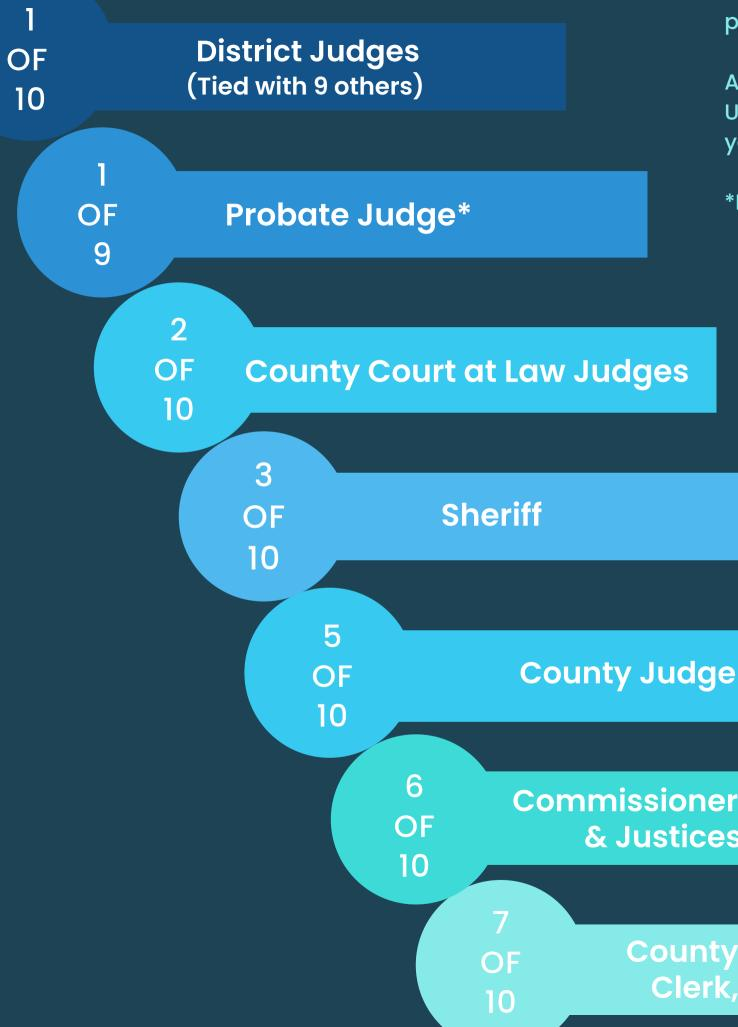
Ranking on base pay or base supplement provided by County only.

Average salary used in ranking where applicable.

The salary for Probate Judges and County Court at Law Judges is set by statutory requirements of HB2384 legislation.

**BASE SALARY RANKING-TOP TEN COUNTIES** BY POPULATION

**Comparison Counties:** Harris 4,731,145 Dallas 2,613,539 Tarrant 2,110,640 Bexar 2,009,324 Travis 1,290,188 Collin 1,064,465 Denton 906,422 Hidalgo 870,781 El Paso 865,657 Fort Bend 822,779



Ranking on base pay or base supplement provided by County only.

Average salary used in ranking where applicable. Unless noted, ranking has not changed from last year.

\*Fort Bend does not have a Probate Court.

Commissioners, Constables, & Justices of Peace

> **County Clerk, DA, District Clerk, & Tax Assessor**

#### ELECTED OFFICIAL SALARY HISTORY – OTHER COUNTIES 5 YEAR AVERAGE – FY 2018 TO FY 2022

	Collin	Bexar	Dallas	Denton	El Paso	Fort Bend	Harris	Hidalgo	Montgomery	Tarrant	Travis	Williamson
County Judge	3%	3%	3%	4%	9%	3%	0%	2%	-2%	2%	8%	3%
Commissioners (1)	3%	4%	2%	4%	14%	3%	0%	2%	2%	2%	8%	3%
Constables	3%	3%	3%	4%	11%	4%	0%	2%	1%	2%	4%	4%
County Clerk	3%	4%	3%	4%	5%	3%	0%	2%	2%	2%	3%	3%
County Court at Law Judges (1)	3%	1%	2%	2%	2%	1%	0%	2%	1%	3%	3%	2%
District Attorney	3%	3%	5%	4%	2%	12%	0%	1%	4%	14%	14%	6%
District Clerk	3%	4%	3%	4%	5%	3%	0%	2%	2%	2%	3%	3%
District Judges <sup>(1)</sup>	0%	0%	0%	2%	0%	0%	0%	0%	0%	0%	0%	0%
Justices of the Peace <sup>(1)</sup>	3%	1%	3%	4%	5%	3%	0%	2%	2%	2%	2%	3%
Probate Judge (1) (2)	2%	3%	2%	2%	2%	n/a	0%	1%	0%	3%	3%	n/a
Sheriff	3%	3%	2%	4%	2%	3%	0%	2%	2%	2%	3%	3%
Tax Assessor	3%	4%	3%	4%	5%	3%	0%	2%	2%	2%	3%	3%

(1) Average salary used in the calculation of increase percentage.

(2) Fort Bend and Williamson do not have Probate Courts. Montgomery's CCL2 Judge is now their Probate Judge.

#### **ELECTED OFFICIAL SALARY HISTORY – OTHER COUNTIES** 5 YEAR TOTAL – FY 2018 TO FY 2022

	Collin	Bexar	Dallas	Denton	El Paso	Fort Bend	Harris	Hidalgo	Montgomery	Tarrant	Travis	Williamson	Average
County Judge	14%	15%	16%	21%	45%	14%	0%	8%	-9%	12%	28%	15%	15%
Commissioners (1)	14%	18%	8%	21%	71%	14%	0%	8%	10%	10%	32%	15%	18%
Constables	14%	15%	13%	21%	55%	22%	0%	8%	7%	12%	19%	21%	17%
County Clerk	14%	19%	13%	21%	26%	14%	0%	8%	11%	12%	15%	15%	14%
County Court at Law Judges (1)	13%	7%	8%	9%	9%	6%	0%	9%	5%	15%	15%	10%	9%
District Attorney	14%	13%	27%	21%	12%	60%	0%	3%	21%	71%	69%	28%	28%
District Clerk	14%	19%	13%	21%	26%	14%	0%	11%	10%	12%	15%	15%	14%
District Judges	0%	0%	0%	11%	0%	0%	0%	0%	0%	0%	0%	0%	1%
Justices of the Peace <sup>(1)</sup>	14%	4%	13%	21%	23%	14%	0%	8%	10%	12%	8%	15%	12%
Probate Judge <sup>(1) (2)</sup>	11%	13%	12%	11%	11%	n/a	0%	3%	0%	15%	15%	n/a	9%
Sheriff	14%	14%	9%	21%	9%	14%	0%	8%	8%	12%	17%	15%	12%
Tax Assessor	15%	19%	13%	21%	28%	14%	0%	11%	10%	12%	15%	15%	14%

(1) Average salary used in calculation of increase percentage.

(2) Fort Bend and Williamson do not have Probate Courts.

### **ELECTED OFFICIAL SALARY HISTORY – OTHER COUNTIES** BY PERCENT CHANGE

			Bexai	r				Dallas	;			[	)ento	n			EIP	aso		
	2018	2019	2020	2021	2022	2018	2019	2020	2021	2022	2018	2019	2020	2021	2022	2018	2019	2020	2021	2022
County Judge	7%	3%	0%	0%	5%	0%	16%	0%	0%	0%	5%	5%	5%	0%	6%	18%	2%	25%	0%	0%
Commissioners (1)	7%	7%	1%	0%	3%	2%	2%	2%	0%	2%	5%	5%	5%	0%	6%	44%	4%	23%	0%	0%
Constables	3%	5%	2%	0%	5%	3%	3%	4%	0%	3%	5%	5%	5%	0%	6%	27%	1%	23%	0%	4%
County Clerk	6%	6%	2%	0%	5%	3%	3%	4%	0%	3%	5%	5%	5%	0%	6%	0%	0%	22%	0%	4%
County Court at Law Judges <sup>(1)</sup>	0%	0%	7%	0%	0%	0%	0%	12%	-1%	-3%	0%	1%	18%	0%	-10%	0%	0%	10%	0%	-1%
District Attorney	3%	3%	2%	0%	5%	3%	12%	9%	0%	3%	5%	5%	5%	0%	6%	0%	0%	8%	0%	4%
District Clerk	6%	6%	2%	0%	5%	3%	3%	4%	0%	3%	5%	5%	5%	0%	6%	0%	0%	22%	0%	4%
District Judges	0%	0%	0%	0%	0%	0%	0%	0%	0%	0%	5%	5%	1%	0%	0%	0%	0%	0%	0%	0%
Justices of the Peace <sup>(1)</sup>	3%	5%	2%	0%	-6%	3%	3%	4%	0%	3%	5%	5%	5%	0%	6%	0%	0%	21%	-1%	3%
Probate Judge <sup>(1)</sup>	3%	3%	2%	0%	5%	0%	0%	12%	0%	0%	0%	1%	18%	0%	-8%	0%	0%	11%	0%	0%
Sheriff	7%	7%	0%	0%	0%	3%	3%	0%	0%	3%	5%	5%	5%	0%	6%	0%	0%	5%	0%	4%
Tax Assessor	6%	6%	2%	0%	5%	3%	3%	4%	0%	3%	5%	5%	5%	0%	6%	0%	0%	22%	0%	4%

(1) Average salary used in calculation of increase percentage.

#### **ELECTED OFFICIAL SALARY HISTORY – OTHER COUNTIES** BY PERCENT CHANGE

		Fo	ort Bei	nd				Harris	•			H	lidalg	0			Мо	ntgorr	nery	
	2018	2019	2020	2021	2022	2018	2019	2020	2021	2022	2018	2019	2020	2021	2022	2018	2019	2020	2021	2022
County Judge	3%	3%	3%	0%	5%	0%	0%	0%	0%	0%	0%	3%	0%	0%	5%	0%	3%	-12%	0%	0%
Commissioners	3%	3%	3%	0%	5%	0%	0%	0%	0%	0%	0%	3%	0%	0%	5%	0%	3%	2%	0%	5%
Constables	11%	3%	3%	0%	5%	0%	0%	0%	0%	0%	0%	3%	0%	0%	5%	0%	0%	2%	0%	5%
County Clerk	3%	3%	3%	0%	5%	0%	0%	0%	0%	0%	0%	3%	0%	0%	5%	0%	3%	2%	0%	6%
County Court at Law Judges <sup>(1)</sup>	0%	0%	5%	0%	2%	0%	0%	0%	0%	0%	0%	3%	8%	-2%	0%	0%	3%	3%	0%	-1%
District Attorney	0%	0%	26%	0%	34%	0%	0%	0%	0%	0%	0%	3%	0%	0%	0%	0%	14%	2%	0%	5%
District Clerk	3%	3%	3%	0%	5%	0%	0%	0%	0%	0%	0%	6%	0%	0%	5%	0%	3%	2%	0%	5%
District Judges	0%	0%	0%	0%	0%	0%	0%	0%	0%	0%	0%	0%	0%	0%	0%	0%	0%	0%	0%	0%
Justices of the Peace	3%	3%	3%	0%	5%	0%	0%	0%	0%	0%	0%	3%	0%	0%	5%	0%	3%	2%	0%	5%
Probate Judge	n/a	n/a	n/a	n/a	n/a	0%	0%	0%	0%	0%	0%	3%	0%	0%	0%	n/a	n/a	n/a	n/a	0%
Sheriff	3%	3%	3%	0%	5%	0%	0%	0%	0%	0%	0%	3%	0%	0%	5%	0%	1%	2%	0%	5%
Tax Assessor	3%	3%	3%	0%	5%	0%	0%	0%	0%	0%	0%	6%	0%	0%	5%	0%	3%	2%	0%	5%

(1) Average salary used in calculation of increase percentage.

### **ELECTED OFFICIAL SALARY HISTORY – OTHER COUNTIES** BY PERCENT CHANGE

			Tarrant					Travis			Williamson				
	2018	2019	2020	2021	2022	2018	2019	2020	2021	2022	2018	2019	2020	2021	2022
County Judge	3%	3%	3%	0%	3%	2%	11%	15%	0%	0%	0%	0%	7%	0%	8%
Commissioners (1)	3%	3%	3%	-1%	2%	2%	13%	14%	0%	3%	0%	4%	3%	0%	8%
Constables	3%	3%	3%	0%	3%	2%	14%	0%	0%	3%	0%	4%	3%	0%	14%
County Clerk	3%	3%	3%	0%	3%	2%	5%	5%	0%	3%	0%	4%	3%	0%	8%
County Court at Law Judges (1)	3%	3%	9%	0%	0%	0%	0%	12%	2%	1%	0%	0%	0%	6%	5%
District Attorney	3%	3%	62%	0%	3%	2%	2%	65%	0%	0%	0%	0%	78%	-29%	-21%
District Clerk	3%	3%	3%	0%	3%	2%	5%	5%	0%	3%	0%	4%	3%	0%	8%
District Judges	0%	0%	0%	0%	0%	0%	0%	0%	0%	0%	0%	0%	0%	0%	0%
Justices of the Peace (1)	3%	3%	3%	0%	3%	2%	3%	0%	1%	2%	0%	4%	3%	0%	8%
Probate Judge	3%	3%	9%	0%	0%	2%	2%	11%	0%	0%	n/a	n/a	n/a	n/a	n/a
Sheriff	3%	3%	3%	0%	3%	2%	6%	3%	0%	6%	0%	4%	3%	0%	8%
Tax Assessor	3%	3%	3%	0%	3%	2%	5%	5%	0%	3%	0%	4%	3%	0%	8%

(1) Average salary used in calculation of increase percentage.

## **SURROUNDING COUNTIES -RANKING ACTUALS**

#### Surrounding Counties Rankings - 2022 Base Compensation

County	County Judge								
Rank	County	Salary							
1	Dallas	\$198,493							
2	Tarrant	\$198,476							
3	Collin	\$167,234							
4	Denton	\$158,635							

Commissioners								
Rank	County	Salary						
1	Tarrant*	\$185,771						
2	Dallas*	\$160,413						
3	Collin	\$136,599						
4	Denton	\$132,402						

Constat	Constables							
Rank	County	Salary						
1	Dallas	\$137,508						
2	Tarrant	\$122,509						
3	Collin	\$113,730						
4	Denton	\$109,937						

County Court at Law Judges								
Rank	County	Salary						
1	Tarrant	\$193,400						
2	Collin*	\$185,930						
3	Dallas*	\$168,200						
4	Denton	\$166,500						

District Attorney		
Rank	County	Salary
1	Dallas	\$115,525
2	Tarrant	\$103,000
3	Denton	\$71,672
4	Collin	\$56,385

Justices of the Peace		
Rank	County	Salary
1	Dallas	\$146,847
2	Tarrant	\$137,587
3	Collin	\$123,288
4	Denton	\$109,755

Probate Judge		
Rank	County	Salary
1	Collin	\$193,400
2	Tarrant	\$193,400
3	Dallas*	\$176,667
4	Denton*	\$170,500

District Clerk		
Rank	County	Salary
1	Tarrant	\$188,476
2	Dallas	\$170,133
3	Collin	\$140,624
4	Denton	\$130,772

Sheriff			Tax Ass	essor	
Rank	County	Salary	Rank	County	Salary
1	Tarrant	\$198,476	1	Tarrant	\$188,476
2	Collin	\$187,046	2	Dallas	\$170,133
3	Dallas	\$186,782	3	Collin	\$140,624
4	Denton	\$164,681	4	Denton	\$132,402

\*Average salary used in ranking.

#### **COMPARISON COUNTIES:** DALLAS, DENTON, TARRANT

County Clerk		
Rank	County	Salary
1	Tarrant	\$188,476
2	Dallas	\$170,133
3	Collin	\$140,624
4	Denton	\$130,772

District Judges		
Rank	County	Salary
1	Collin	\$18,000
2	Dallas	\$18,000
3	Tarrant	\$18,000
4	Denton	\$18,000
4	Denton	\$10,000

# **LIKE COUNTIES - RANKING ACTUALS**

Similar Counties Base Compensation - 2022

County Judge			
Rank	County	Salary	
1	Tarrant	\$198,476	
2	Collin	\$167,234	
3	Denton	\$158,635	
4	Montgomery	\$153,815	
5	Fort Bend	\$152,096	
6	Williamson	\$136,276	

County Court at Law Judges		
Rank	County	Salary
1	Tarrant	\$193,400
2	Collin*	\$185,930
3	Montgomery*	\$183,440
4	Williamson*	\$174,500
5	Denton	\$166,500
6	Fort Bend*	\$159,133

Justices of the Peace		
Rank	County	Salary
1	Montgomery	\$139,948
2	Tarrant	\$137,587
3	Fort Bend	\$126,747
4	Collin	\$123,288
5	Denton	\$109,755
6	Williamson	\$98,786

Commissioners		
Rank	County	Salary
1	Montgomery	\$186,034
2	Tarrant*	\$185,771
3	Fort Bend	\$144,853
4	Collin	\$136,599
5	Denton	\$132,402
6	Williamson	\$110,967

District Attorney		
Rank	County	Salary
1	Tarrant	\$103,000
2	Denton	\$71,672
3	Collin	\$56,385
4	Montgomery	\$41,092
5	Fort Bend	\$30,366
6	Williamson	\$18,000

Probate Judge								
Rank	County	Salary						
1	Collin	\$193,400						
2	Montgomery	\$193,400						
3	Tarrant	\$193,400						
4	Denton	\$170,500						
5	Williamson	NA						
6	Fort Bend	NA						

Consta	bles		County Clerk					
Rank	County	Salary	Rank	County	Salary			
1	Montgomery	\$139,948	1	Tarrant	\$188,476			
2	Fort Bend	\$126,746	2	Fort Bend	\$141,232			
3	Tarrant	\$122,509	3	Collin	\$140,624			
4	Collin	\$113,730	4	Montgomery	\$140,624			
5	Denton	\$109,937	5	Denton	\$130,772			
6	Williamson \$98,786		6	Williamson	\$112,883			

Distric	t Clerk	Distric	t Judo	
Rank	County	Salary	Rank	Cour
1	Tarrant	\$188,476	1	Collin
2	Fort Bend	\$141,232	2	Fort
3	Collin	\$140,624	3	Mont
4	Montgomery	\$139,067	4	Willia
5	Denton	\$130,772	5	Tarra
6	Williamson	\$112,883	6	Dent

Sheriff		Tax As	Tax Assessor			
Rank	County	Salary	Rank	County		
1	Tarrant	\$198,476	1	Tarrant		
2	Collin	\$187,046	2	Montgome		
3	Montgomery	\$179,278	3	Fort Bend		
4	Denton	\$164,681	4	Collin		
5	Fort Bend	\$152,096	5	Denton		
6	Williamson	\$137,674	6	Williamson		

\*Average salary used in ranking.

#### COMPARISON COUNTIES: DENTON, FORT BEND, MONTGOMERY, TARRANT, WILLIAMSON

ges	
nty	Salary
in	\$18,000
Bend	\$18,000
tgomery	\$18,000
amson	\$18,000
rant	\$18,000
ton	\$18,000

### **TOP TEN COUNTIES BY POPULATION - RANKING ACTUALS** COMPARISON COUNTIES: BEXAR, DALLAS, DENTON, FORT BEND,

#### EL PASO, HARRIS, HIDALGO, TARRANT, TRAVIS

Top Ten Counties Base Compensation - 2022																	
County Judge Commissioners Constables					County Clerk		County Court at Law Judges			District Attorney*							
Rank	County	Salary	Rank	County	Salary	Rank	County	Salary	Rank	County	Salary	Rank	County	Salary	Rank	County	Salary
1	Dallas	\$198,493	1	Tarrant*	\$185,771	1	Dallas	\$137,508	1	Tarrant	\$188,476	1	Tarrant	\$193,400	1	Bexar	\$115,895
2	Tarrant	\$198,476	2	Harris	\$182,562	2	Harris	\$133,598	2	Dallas	\$170,133	2	Collin*	\$185,930	2	Dallas	\$115,525
3	Harris	\$190,861	3	Dallas*	\$160,413	3	Fort Bend	\$126,746	3	Harris	\$164,299	3	El Paso*	\$183,442	3	Tarrant	\$103,000
4	Bexar	\$180,427	4	Fort Bend	\$144,853	4	Tarrant	\$122,509	4	Travis	\$145,919	4	Travis*	\$182,511	4	Denton	\$71,672
5	Collin	\$167,234	5	Travis	\$139,733	5	Travis	\$116,544	5	Bexar	\$141,586	5	Hidalgo*	\$177,222	5	Travis	\$64,120
6	Denton	\$158,635	6	Collin	\$136,599	6	Collin	\$113,730	6	Fort Bend	\$141,232	6	Dallas*	\$168,200	6	Harris**	\$59,160
7	Travis	\$156,500	7	Bexar*	\$135,266	7	Denton	\$109,937	7	Collin	\$140,624	7	Bexar*	\$167,267	7	Collin	\$56,385
8	Fort Bend	\$152,096	8	Denton	\$132,402	8	Bexar	\$104,958	8	Denton	\$130,772	8	Denton	\$166,500	8	El Paso	\$53,800
9	El Paso	\$131,481	9	El Paso	\$114,902	9	El Paso	\$94,699	9	El Paso	\$117,979	9	Harris	\$165,963	9	Hidalgo	\$51,617
10	Hidalgo	\$124,005	10	Hidalgo	\$106,290	10	Hidalgo	\$89,116	10	Hidalgo	\$108,610	10	Fort Bend*	\$159,133,	10	Fort Bend	\$30,366
Distr	ict Clerk		District	Judges		Justices of the Peace		Probate Judge		Sheriff			Tax Assessor				
Rank	County	Salary	Rank	County	Salary	Rank	County	Salary	Rank	County	Salary	Rank	County	Salary	Rank	County	Salary
1	Tarrant	\$188,476	1	Collin	\$18,000	1	Dallas	\$146,847	1	Collin	\$193,400	1	Harris	\$199,160	1	Tarrant	\$188,476
2	Dallas	\$170,133	2	Bexar	\$18,000	2	Tarrant	\$137,587	2	Travis	\$193,400	2	Tarrant	\$198,476	2	Dallas	\$170,133
3	Harris	\$164,299	3	Dallas	\$18,000	3	Harris	\$132,766	3	Tarrant	\$193,400	3	Collin	\$187,046	3	Harris	\$164,299
4	Travis	\$145,919	4	Hidalgo	\$18,000	4	Travis	\$127,586	4	El Paso*	\$189,700	4	Dallas	\$186,782	4	Travis	\$145,729
5	Bexar	\$141,586	5	Travis	\$18,000	5	Fort Bend	\$126,747	5	Bexar*	\$183,852	5	El Paso	\$176,135	5	Bexar	\$141,586
6	Fort Bend	\$141,232	6	Fort Bend	\$18,000	6	Collin	\$123,288	6	Dallas*	\$176,667	6	Travis	\$169,901	6	Fort Bend	\$141,232
7	Collin	\$140,624	7	El Paso	\$18,000	7	Bexar*	\$118,245	7	Denton*	\$170,500	7	Denton	\$164,681	7	Collin	\$140,624
8	Denton	\$130,772	8	Harris	\$18,000	8	Denton	\$109,755	8	Hidalgo	\$166,561	8	Bexar	\$158,933	8	Denton	\$132,402
9	El Paso	\$117,979	9	Tarrant	\$18,000	9	El Paso*	\$99,706	9	Harris	\$165,963	9	Fort Bend	\$152,096	9	El Paso	\$117,976
10	Hidalgo	\$108,610	10	Denton	\$18,000 🔒	10	Hidalgo	\$89,116	10	Fort Bend	NA ,	10	Hidalgo	\$152,054	10	Hidalgo	\$108,610

Fort Bend County does not have a probate court.

\* Average salary used in ranking.

\*\* Harris County pays full portion of DA Salary; however for the purpose of comparison, the state provided portion of \$140,000 available to other DA's has been subtracted from the Harris County DA total base salary.